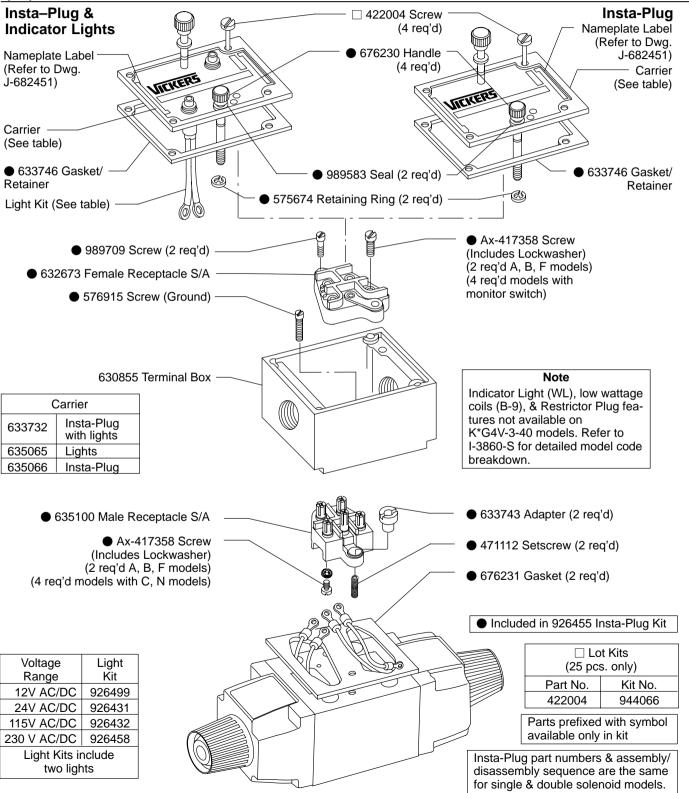
# **Vickers**®

## **Check Valves**

# FATON

## **Direct Check Valve Module**

(F3) DGMDC-5-T-X-\*-20

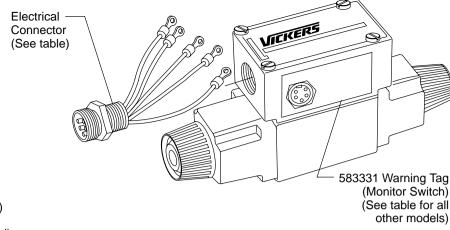


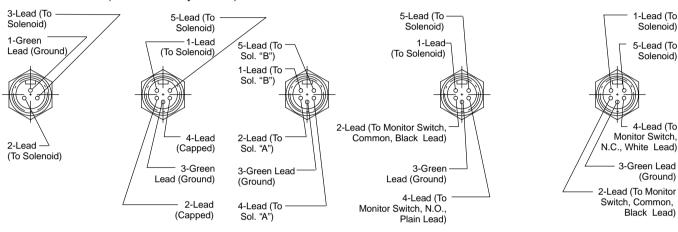
### **Electrical Connector** & Wiring Diagram

Connector Type	Part Number	Warning Tag
3 Pin	400784	400881
5 Pin	409706	400882

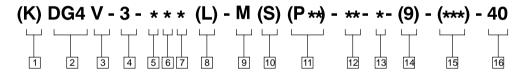
Electrical power must be disconnected before removing or replacing electrical plug

- A 3 Pole Single Solenoid Models
- B 5 Pole Single Solenoid Models
- C 5 Pole Double Solenoid Models
- D 5 Pole Single Solenoid & Monitor Switch Models (Wired Normally Open)
- 5 Pole Single Solenoid & Monitor Switch Models (Wired Normally Closed)





#### **Model Code**



- Proportional Valve
- 2 Model Series
- DG4 Directional Valve, subplate or manifold mounted, solenoid operated
- Maximum Pressure

Rating 350 bar (5000 PSI)

4 Interface

NFPA/D01/ISO-4401-3

- Spool Type
- 6 Spool Spring Arrangement

- Manual Override (Omit when not req'd)
- 8 Left Hand (Omit when not req'd)
- 9 Flag Symbol Heading Electrical **Features and Options**
- 10 Monitor Switch
- 11 Electrical Features

PA3- 3 pin reciptacle (single solenoid only)

PA5 - 5 pin receptacle

PB - Insta-Plug male & female receptacle

- 12 Electrical Options
- U DIN 43650 Coil
- W Wiring hsg. 1/2 NPT thread

Solenoid)

Solenoid)

(Ground)

- WL- Wiring hsg. 1/2 NPT thread (with indicator lights)
- 13 Coil Code Letter
- 14 Low Wattage Coil (B Coil only)
- 15 Restrictor Plug (Omit when not reg'd)
- 16 Design