**Eaton**®

**Directional Control Valves** 

No. 11-500 March 1996





Models 31920 and 31930 with Pilot Operated Checks

We Manufacture



## **Features and Specifications**

**Eaton 5 GPM Directional Control Valve with Internal Pilot Operated Checks** 

Model 31920 with Relief Valve Model 31930 without Relief Valve

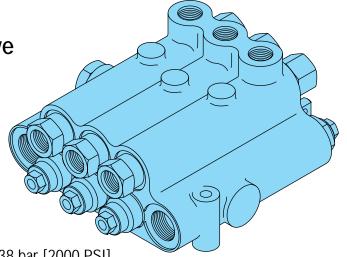
### **Standard Features**

- Internal Pilot Operated Check at Each Work Port
- Cast Iron Bodies
- Cored Internal Passages
- Adjustable Pin Type Relief Valve, Factory Set at 138 bar [2000 PSI]
- Open Center Parallel Circuit Design
- Precision Ground Induction Hardened Spools with Chrome Plating on Exposed Ends
- 4-Way 3 Position Vented Spools, Spring Centered to Neutral
- 3/4-16 SAE Inlet and Return Ports
- 9/16-18 SAE Work Ports
- Work Ports Accept 16097 or 16166 Orifice Plates (see Catalog 11-502)
- Body Bored for Pressure Beyond and Plugged

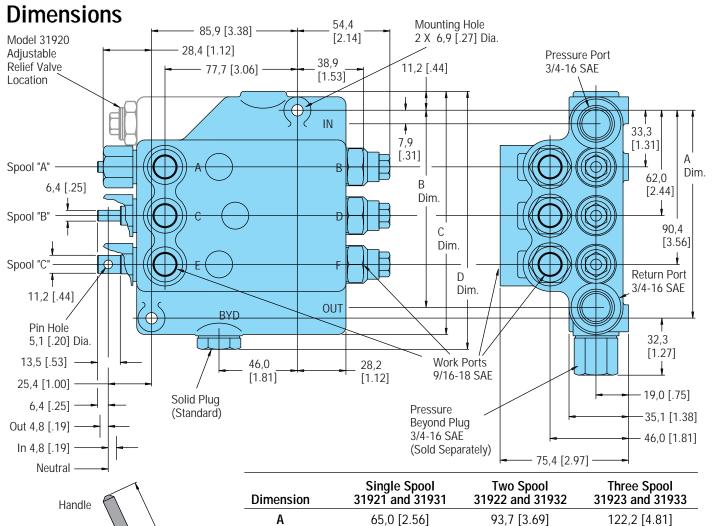
## **Specifications**

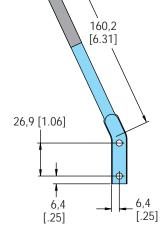
### Standard Catalog Assemblies

	Single Spool	Two Spool	Three Spool
With 138 Bar [2000 PSI] Relief Valve	31921-DSA	31922-DSA	31923-DSA
Without Relief Valve	31931-DSA	31932-DSA	31933-DSA









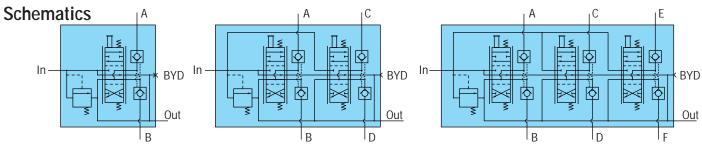
Dimension	Single Spool 31921 and 31931	Two Spool 31922 and 31932	Three Spool 31923 and 31933
Α	65,0 [2.56]	93,7 [3.69]	122,2 [4.81]
В	58,7 [2.31]	87,4 [3.44]	115,8 [4.56]
С	88,1 [3.47]	116,8 [4.60]	146,0 [5.75]
D	94,5 [3.72]	122,2 [4.81]	151,6 [5.97]

Dimensions in mm [in.]

### **Approximate Unit Weights**

	31920	31930	
Single Spool	2,7 [ 6.0]	2,5 [ 5.5]	
Two Spool	4,1 [ 9.0]	3,9 [ 8.5]	
Three Spool	5,4 [12.0]	5,0 [11.0]	

Weight in Kilograms [Pounds]





# **Options and Performance**

Kit	Order Number
Handle Kit (order one kit for each spool)	31900-912
Pressure Beyond Plug 9/16-18 SAE3/4-16 SAE	
Closed Center Plug	31900-319
Detent Kits Detent Out Detent In Detent In and Out	30931-914
Relief Valve Springs (Adjustment Ranges) 31 - 62 bar [ 450 - 900 PSI]	17042-17 17046-15 17044-16 17047-31
Seal Repair Kits One Spool Two Spool Three Spool	30952-900

#### **Optional Spool Configurations**

(all spools spring centered to neutral)

- 3 way, 3 position (ports "B," "D," and "F" used for 3 - way work ports)
- 4 way, 3 position
- 4 way, 3 position, detented "in"
- 4 way, 3 position, detented "out"
- 4 way, 3 position, detented "in" and "out"

#### · Detented Check Plunger

A detented check plunger is used when a cylinder is to be used in float, and will remain in float even when the spool is returned to neutral. A spring loaded plunger holds the check plunger over, which in turn holds the nylon poppet open, allowing the cylinder to float. The check plunger may be shifted out of the detented position by merely pulling the valve spool "out" to pressurize the open work port.

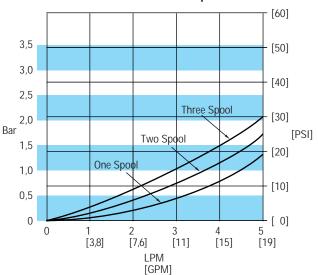
#### Single Acting Check Plunger (Special Unloading)

A special single acting unloading check plunger is available which prevents the pump flow from going over system relief each time a single acting cylinder is being retracted and it also provides simultaneous operation of other functions either up or down stream.

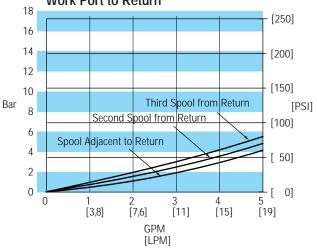
#### · Adjustable Spool Travel

A spool travel limit adjusting screw is available to limit the spool "In" or spool "Out" travel. This allows the raising or lowering speed of a cylinder to be adjusted without the use of orifice plates.

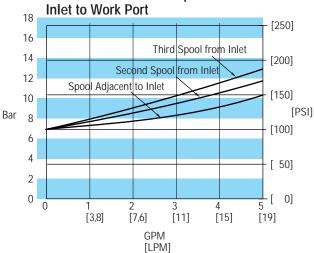
#### **Neutral Flow Pressure Drop**



# Work Port Pressure Drop Flow: Work Port to Return



## Work Port Pressure Drop Flow:



Tests performed with oil viscosity 150 SUS at 37.7° C [100° F] – oil temperature 54.4° C [130° F].

31920 and 31930 Directional Control Valve Special Order Form							
Valve Outlet	Body Plugs	Spool Options	•	Spool	•	System Relief	Valve Inlet
Port Side	None	орост оршого	"C"	"B"	"A"	valve ii iie	Port Side
	Solid Plug	3 - way, 3 position (ports "B," "D" and "F" used for 3-way work ports)				No Relief Valve	
Return Port 3/4-16 SAE	(Standard)	4 - way, 3 position				Inlet GPM	Pressure Port 3/4-16 SAE
(Standard)	Pressure Beyond 9/16-18 SAE 31900-321	4 - way, 3 position, detented "in"					(Standard)
	Pressure Beyond	4 - way, 3 position, detented "out"				Pressure Setting	
	3/4-16 SAE 31900-341	4 - way, 3 position, detented "in" and "out"					
	Closed Center 31900-319	Detented check plunger 3 - way					
Valve Orien	pool Spool	Adjustable spool travel				Originator	Date
"ċ" "	B" "A" Relief Valve	Unloading check plunger 3 - way				Application	
Pressure A		Handles (handle kits, 31900-912, are shipped with valves but not assenbled on valve)				Engineer Approval	
Beyond Beyond	□ □ □ Inlet	16097 Drop-in orifice plates (designate port, orientation, and orifice size)				Customer	
Outlet		16166 Threaded orifice plates (designate port, and orifice size)				Customer Part No.	
Port Port						Eaton Part No.	





### **Product Catalogs**

To order catalogs, call your Eaton representative

11-104	-	Char-Lynn Hydraulic Motors, J Series			70422, 70423 and 70523
11-107	-	Medium Duty Piston Motors, Models 74111, 74118, 74318 and 74348	11-605	-	Gear Pumps, L2 Series Model 25500 through 25508
11-111	-	Char-Lynn Hydraulic Motors, W Series	11-606	-	J 1 .
11-112	-	VIS Hydraulic Motors			70144 and Model 70145 Variable Displacement Pump
11-301	-	Power Steering, Char-Lynn, 2 Series	11-609	_	Gear Pumps, 26 Series Model 26000
11-302	-	Char-Lynn Torque Generator, 217 Series and 227 Series			Cylinders, Wyr-Loc, Model 580
11-303	-	Power Steering, Char-Lynn, 20 Series	11-866	-	Heavy Duty Hydrostatic Transmissions, Models 33 - 76; Includes description of Pump and
11-500	-	Directional Control Valves, Model 31920 and 31930			Motor Controls
11-501	-	Directional Control Valves, Models 31520 and 31530	11-872	-	Char-Lynn Power Steering - 3,6,12, 4, 110, 230, 450, 25, and 40 Series; Includes Priority Valves, Cushion Crossover Relief Anticavitation
11-503	-	In-line Self-Level Valves, Model 39055			Valves, Inlet check Valve, Steering Columns,
11-504	-	In-line Flow Control Valves, Part no. 32604	11 070		Steering Wheels, Sizing and Application
11-506	-	Directional Control Valves, Model 30540	11-8/8	-	Char-Lynn Disc Valve Hydraulic Motors, 2000, 4000, 6000 and 10000 Series
11-507	-	Directional Control Valves, Model 30920 and 30930	11-879	-	Hydraulic Motors, ME Series
11-508	-	Priority, Proportional, Variable Priority and Load Sensing Priority Flow Dividers	11-880	-	Light Duty Hydrostatic Transmission, Model 6, 7, 11 and Model 11 Pump
11-509	_	Manually Operated Selector Valves	11-882	-	Controls for Model 33 through 76 Hydrostatic
		Relief Valve Assemblies and Cartridges	44 005		Transmissions
		Medium Duty Piston Pumps, Model 70342 and	11-885	-	Char-Lynn General Purpose Hydraulic Motors, H, S and T Series
11-000	-	70344	11_000		Hydrostatic Transaxles, Models 751, 851, 771,
11-601	-	Medium Duty Piston Pumps, model 72400	11 000		and 781
	(Servo Controlled)		1-144	-	Hydraulic Gear Motors, B1 Series Model 21300
11-603	-	Medium Duty Piston Pumps, Model 70122,	1-406	-	Hydrostatic Right Angle Transaxles, Model 778

For the nearest Eaton representative, contact:

Eaton Corporation **Hydraulics Division** 15151 Highway 5 Eden Prairie, MN 55344

Phone: (612) 937-7254; Fax: (612) 937-7130

http://www.eatonhydraulics.com



Eaton Corporation is a global manufacturer of highly engineered products that serve industrial, vehicle, construction, commercial and semiconductor markets. Principal products include electrical power distribution and control equipment, truck drivetrain systems, engine components, hydraulic products, ion implanters and a wide variety of controls. Headquartered in Cleveland, the company has 49,000 employees and 143 manufacturing sites in 26 countries around the world. Sales for 1997 were \$7.6 billion.

Information contained in this catalog is accurate as of the publication date and is subject to change without notice. Performance values are typical values. Customers are responsible for selecting products for their applications using normal engineering methods.

Eaton Corporation **Hydraulics Division**15151 Highway 5
Eden Prairie, MN 55344
Telephone: 612/937-7254
Fax: 612/937-7130

Eaton Ltd. **Hydraulics Division**Glenrothes, Fife
Scotland, KY7 4NW
Telephone +44 (0) 1592-771-771
Fax: +44 (0) 1592-773-184

Eaton GmbH

Hydraulics Division

Am Schimmersfeld 7

40880 Ratingen, Germany

Telephone: +49 (0) 2102-406-830

Fax: +49 (0) 2102-406-800



Quality System Certified Products in this catalog are manufactured in an ISO-9001-certified site.

